
# Chapter 15

# Why children lose their hearing and what we can do

There are millions of children all over the world who are deaf or have hearing problems. Most of them are poor. Out of every 3 children with hearing problems, 2 live in poor countries. Their deafness is often caused by infection and poor nutrition. For most of these children, deafness could have been prevented by taking care of basic needs — like good food, clean drinking water, a safe, clean place to live, and access to health care.



This chapter can help you learn about the causes and medical treatments for some hearing problems. To prevent deafness, communities must work together to solve the social causes that medicine cannot fix.

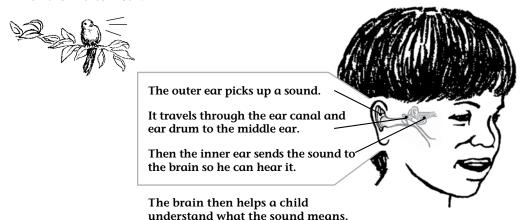
Children's health and hearing benefit when communities have clean air (free of smoke and dust) and good sanitation, and are free of violence. Good health care, including health education, immunizations, and early treatment of illness, is key to protecting children's hearing.

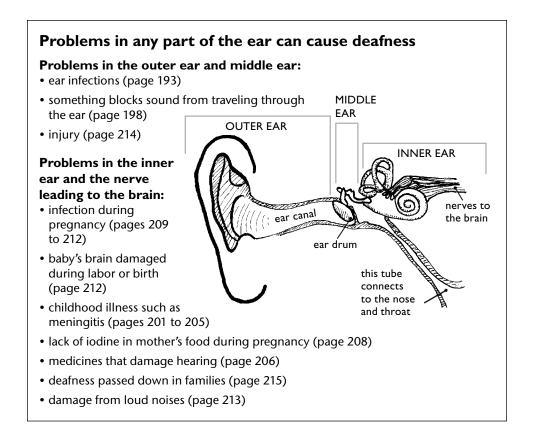
# Wrong beliefs

Some people believe a child is deaf because the parents did something wrong. Other people believe a child is deaf because someone has done evil to the child's mother, and the child is 'witched'. Neither of these things causes deafness.

## How the ear works

The ear is made up of 3 main parts: the outer ear, the middle ear, and the inner ear. The outer ear is the part you can see. The middle and inner ear are inside the head and cannot be seen. All 3 parts of the ear are needed for a child to hear.





# Ear infection

Ear infections are one of the most common childhood illnesses and without treatment, they can cause permanent hearing loss. Ear infections often start with an infection of the nose and throat. The infection travels from the throat along the tube into the middle ear.



Children get these infections easily because the tube from the throat to the ear is shorter than in adults. When the ear is infected, the fluid and infection cannot drain out of the middle ear. And if a child has a cold, the tube from the throat that leads to the middle ear often gets blocked. As children grow older and stronger, they develop more resistance and get fewer colds and throat infections.

# **SUDDEN EAR INFECTIONS (ACUTE)**

Sudden middle-ear infection can occur at any age, and is common even in babies and infants. The child may cry, be irritable, and have a fever. Often the infection gets better in 1 or 2 days without any treatment. A mild pain reliever such as acetaminophen may help the child feel better but will not cure the infection. Sometimes an antibiotic is needed to cure the infection. The ear drum may burst and pus leaks out through a small hole. This hole usually heals quickly.

# LONG-LASTING EAR INFECTIONS (CHRONIC)

When children do not get treatment for repeated sudden ear infections, the infection can become long-lasting. An ear infection is long-lasting if pus drains from the ear and there is discharge for 14 days or more. This can damage the ear drum. The ear drum may become pulled inward or have a hole that does not heal. Both of these problems lead to more infection with discharge.

Without proper and early medical care, children may lose their hearing, suffer from dizziness, weakness on one side of the face, or an abscess draining behind or below the ear. Rarely, an ear infection may also cause a serious complication like a brain abscess or meningitis (see page 204).

More poor children lose their hearing because of ear infections than any other cause. Hearing loss due to ear infections can be prevented by improving general health and living conditions, and by access to medical care. Every community needs people trained to identify ear infections early, or clinics or hospitals that are affordable and easy to get to.

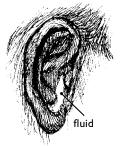


#### Glue ear

Sometimes after sudden ear infections, thick and sticky fluid collects in the middle ear (this is called glue ear). Glue ear does not usually hurt and drains away down the tube to the nose after a few weeks, but sometimes it lasts for years. Glue ear often affects both ears and it makes the child partially deaf as long as it lasts. Most cases of alue ear will heal without treatment. But if there is any pain, give an antibiotic by mouth as for acute infection (see pages 195 to 196).

# Signs of ear infection:

- Pain a young child may cry, rub the side of his head, or pull on his ear
- Fever between  $37.7^{\circ}$  and  $40^{\circ}$ C ( $100^{\circ}$  and  $104^{\circ}$ F)
- Runny nose, sore throat, cough



Fluid may drain from the ear. It may be yellow, white, watery or sticky. The fluid may have some blood in it. A heavy flow of sticky, clear fluid is probably from a hole in the ear drum. This fluid may stop with medicines, but it can happen every time the child has a cold, or puts his ears under water or swims.

A slight fluid discharge that smells and may be yellow or green is probably from damage to the ear drum. An operation may be needed to repair the ear drum.

- Hearing loss temporary or permanent in one or both ears
- Sometimes nausea and vomiting
- Sometimes infection spreads to the bone behind the ear (mastoiditis). This is very painful and antibiotics must be given.

Go to a hospital!

Different signs may be present at different times — for example, the pain may stop when fluid starts flowing out of the ear.

Check the ear in 3 to 4 months after any ear infection, even if there is no pain and check the child's hearing (see pages 50 to 58).



# TREATING EAR INFECTIONS

#### To treat sudden (acute) ear infections

#### For pain and fever:

• give paracetamol (acetaminophen) by mouth, every 4 to 6 hours as needed. Do not give more than 5 doses in 24 hours. To dose by age:





• give ibuprofen by mouth, every 6 to 8 hours as needed. Do not give more than 4 doses in 24 hours. To dose by age:

Note: Do not give ibuprofen to children less than 6 months old or who weigh less than 6 kg. Give with milk or food to prevent stomach ache.

#### For the infection:

give amoxicillin by mouth, for 7 to 10 days.
 Give 45 to 50 mg for every kilogram of body weight (per kg) each day, divided into 2 doses. If you cannot weigh the child, dose by age:

After 7 days, continue giving amoxicillin until 24 hours after all signs of infection are gone. For severe infections you can give as much as 80 mg per kg, divided into 2 doses a day, for 3 days.



The ibuprofen will help his pain right away while the antibiotic treats his infection over the next week.

Make sure you give all the antibiotic or the infection may come back.

# Other treatments for sudden (acute) ear infections If the child is allergic to penicillin or the treatment is not working:

• give cefuroxime by mouth, for 10 days.

age 3 months to 12 years.............. 15 mg per kg of body weight each day, divided into 2 doses.



If you cannot weigh the child, give 250 mg, 2 times a day. Do not give more than 1000 mg in 24 hours.



• give cefaclor by mouth, for 10 days.

Give 40 mg per kg of body weight, divided into 2 doses a day. If you cannot weigh the child, dose by age:



• give erythromycin by mouth, for 7 to 10 days.

Give 30 to 50 mg per kg, divided into 3 or 4 doses a day. After 7 days, give until 24 hours after all signs of infection are gone. If you cannot weigh the child, dose by age:

If there is fluid draining from the ear, wipe it away, but **do not stick anything in the ear to clean it**. Encourage the child to rest and drink a lot of liquids. The child can bathe, but should not put his ears under water or swim for at least 2 weeks after he is well.

If you think the child may have a complication, take him to a hospital. If you suspect meningitis, give medicine immediately (see page 204).

# To treat long-lasting or repeated (chronic) ear infections (discharge for 2 weeks or more)

• Give antibiotic ear drops for 1 week (2 to 3 drops, 3 times a day) such as ciprofloxacin, framycetin, gentamicin, gramicidin, neomycin, polymyxin B, or ofloxacin.



Sometimes it helps to give an antibiotic by mouth at the same time as the ear drop. Use the same antibiotic as for sudden ear infection (see page 195).

Antibiotic drops should not be used for longer than 10 days, or repeated frequently, as they can cause hearing loss themselves. But chronic ear infections are more likely to cause hearing loss than antibiotic drops.

# If the discharge continues or returns, or if antibiotic ear drops are not available:

• give antiseptic ear drops such as vinegar (see page 201) or povidone iodine (betadine).

Repeat the same treatment if infection and discharge occurs again. A health worker or doctor can teach parents to clean out the discharge with cotton wool before each dose of ear drops.

Keep all water out of the ear. Carefully dry the ear two times daily with cotton wool or gauze for several weeks (until it remains dry).

Sometimes an operation is needed to repair the ear drum. This is done by a specially-trained health worker in a hospital, usually when the child is at least 10 years old.

# PREVENTING EAR INFECTIONS

To prevent ear infections, breastfeed babies — for up to 2 years if possible. Breast milk helps a baby fight infection. Breastfeeding also helps strengthen the muscles that keep the tubes between the throat and middle ear open.

# HIV/AIDS and breastfeeding

If a woman has HIV/AIDS, sometimes this disease can pass to a baby through her breast milk. But if she gives her baby a bottle with formula and does not have access to clean water, her baby is more likely to die from diarrhea, dehydration, and malnutrition than from AIDS. Only a mother can evaluate the conditions in her home and community and decide what to do.



Babies older than 6 months have less danger of dying from diarrhea because they are bigger and stronger. A woman with HIV/AIDS who has breastfed her baby should stop at 6 months and feed him with other milks and foods. This way the baby will have less risk of getting HIV/AIDS.

# Other ways to prevent ear infections

• If a baby has to be fed from a bottle or a cup, be sure to keep his head higher than his stomach as you feed him. If he lies down while feeding, the milk can flow from his throat into the tubes and into his middle ears, helping to cause infection.



- Teach a child to wipe his nose instead of blowing it. If he does blow his nose, he should do it gently.
- As much as possible, keep children away from smoke, including smoke from stoves and cooking fires. Smoke can make the tube between the throat and middle ear swell and close. Then fluid builds up in the middle ear and it can get infected.
- When your child has a cold, find out if he also has ear pain. As much as possible, keep your child away from people with colds.

# Something blocks sound from traveling through the ear

Children can lose their hearing temporarily when something like hard ear wax or another object blocks sound from traveling through the ear.

# EAR WAX PLUGS

Ear wax helps to prevent infection. It forms a protective layer on the delicate skin in the ear, helps keep the ear clean, and makes the skin waterproof. Usually, the wax gradually moves out of the ear, carrying with it trapped dirt and dust, but sometimes the wax builds up, hardens,

and becomes stuck. This can happen because of cleaning ears with cotton buds (small sticks with cotton on the ends) or other objects that push the wax deep into the ear canals. This hard plug of ear wax keeps sounds from traveling easily through the ear and can cause an infection. Ear wax can also be a problem for children who use hearing aids, so these children's ears should be checked regularly and their hearing aids should be cleaned if necessary.

# Signs:

- A child seems to hear less well than usual.
- Sometimes you can see the plug of hard wax in the ear.
- Sometimes the wax plug or infection around it may cause the child to have an earache with pus draining out.

A small amount of wax is normal and should not be touched.

#### For ear wax

If there is no pain, fever, or discharge from the ear, too much wax or a wax plug can be removed by washing out the ear with warm water.

- 1. First, soften the wax by putting several drops of warm, mild vegetable oil into the ear. Keep the child lying down on her side with her ear up for 15 minutes.
- 2. Next, wash the ear well by pouring several cups of clean, warm (not hot) water into the ear with a spout. If this does not work, use a syringe with no needle (preferably 20 ml size) or a rubber bulb syringe to squirt the warm water into the ear.

**WARNING:** Do not squirt water in the ear if there is fluid draining from the ear!

- Remove the needle from the syringe and fill the syringe with warm water from a cup.
- Gently pull the ear away from the head.
   Carefully squirt the water into the ear canal.
   Do not point the syringe directly down the ear toward the ear drum.
   Point it sideways toward the back wall of the ear canal. Stop if your child starts to feel dizzy.

With a bulb syringe, do not put the tip far or tightly into the ear canal. Try to keep the tip steady in the ear while squeezing the bulb.

Repeat this 3 times a week for 2 weeks and then once again after 1 or 2 weeks. Doing it more often can damage the ear.

Get medical advice for a hard plug of wax that does not dissolve easily.

#### INSECT IN THE EAR

# Signs:

- The child may say he can feel or hear scratching, crawling, or bumping in the ear.
- Fluid or pus may drain from the ear.
- A child may hear less well than usual in the affected ear.



#### For an insect in the ear

Fill the ear with clean mineral or vegetable oil. The insect may drown and then float out. If this does not work, try to wash the ear in the same way as for removing wax.

# For objects in the ear

Children sometimes put small objects into their ears. If the object is soft, and if a health worker or you can easily reach behind the object with a small wire hook, try carefully removing it.

Do not use tweezers or anything that may push the object farther into the ear.

If the object is hard, like plastic or metal, then try to wash it out with warm water, just as for wax. Do not do this for vegetable objects like seeds, because they swell when they get wet and become more difficult to remove.

Stop if the object starts to move further into the ear or if your child cannot keep still. You could damage the ear canal or the ear drum.

# INFECTION OF THE EAR CANAL CAUSED BY OBJECTS OR WATER IN THE EAR

Infection in the outer ear can be caused by insects, wax, water, or other material getting into the ear, or if a child scratches inside the ear with something (like a small stick). This infection of the ear canal is more common in adults than in children.

# Signs:

- Pain if wiggling the outer ear causes pain, there
  is probably infection in the outer ear.
- Itching in the ear
- A blocked or full feeling in the ear
- The ear canal may be swollen.
- A child may hear less well in the affected ear.

## **Prevention:**

Older children can help care for their brothers' and sisters' ears by checking regularly to see if there is a lot of wax (or pus, or any objects) inside. Ask them to tell you right away if they see anything wrong.

Teach them never to put their fingers or anything else in the ear to try and remove objects or wax. This can push the material in farther and damage the ear drum. Prevent children from scratching inside the ear with anything, as it can cause infection.

Keep children's ears dry. After swimming or bathing, teach children to shake their heads gently to clear the water out. If possible, children should not swim or bathe in dirty or polluted water. If a child has had infections before, try putting a few drops of rubbing alcohol or vinegar into his ears after swimming or bathing.



# For infection of the ear canal caused by objects or water in the ear

Mix 1 spoon of vinegar with 1 spoon of boiled water (cooled until warm). Put drops of this solution into the ear 3 or 4 times a day.



## If there is fever or swelling around the ear:

Give amoxicillin or another antibiotic for sudden (acute) ear infections. See pages 195 to 196 for doses. If you do not have any of these medicines, or if you give the medicine and there is no improvement in 2 days, get medical help immediately.



## If there is a lot of wax or anything else in the ear:

Wax can be removed by washing with warm boiled water (see page 199). The ear must be kept as dry as possible afterward.

## If infection or itching continues after the bad pain goes away:

Put 2 or 3 drops of gentian violet (2% in 10% alcohol) in the ear once a week for 2 or 3 weeks.



Note: A child can bathe, but should not put his ears under water or swim for 2 weeks after the infection is gone.

# Childhood illnesses

Infection during childhood by diseases such as malaria, measles, mumps, or meningitis can damage the hearing nerve. Sometimes only one ear is affected, but meningitis usually affects both ears. For more about these illnesses, see Hesperian's book *Where There Is No Doctor*.

#### Prevent childhood illnesses with immunizations

Immunize children against all the childhood diseases — especially those that can cause deafness, such as measles, mumps, and rubella (German measles). Vaccinations are usually given free. It is better to take your children to be immunized than to take them for treatment when they are sick or dying.

If health workers do not immunize in your village, take your children to the nearest health center to be immunized. Or work together with other people in your area to bring health workers to your community. Immunizations save lives and hearing — they should be made easily available.

## Treatment for childhood illnesses

Children should stay in bed, drink lots of liquids, and eat nutritious food. If a baby cannot breastfeed, give breast milk in a spoon.

#### For fever

Give paracetamol (acetaminophen — see page 195).

## If fluid starts draining from the ear

Give an antibiotic by mouth as for sudden infections (pages 195 to 196).

# If signs of chronic ear infection develop

See pages 196 to 197.

#### If the child has diarrhea

Give rehydration drink in small sips, 1 glass for each watery stool.

In 1 liter of clean water mix half a teaspoon of salt with 8 teaspoons of sugar. Or make a watery porridge with 1 liter of clean water, half a teaspoon of salt and 8 heaped teaspoons of powdered cereal (rice flour, maize flour, wheat flour, sorghum, or cooked and mashed potatoes).

If signs of pneumonia, meningitis, or severe pain in the ear or stomach develop, get medical help.

# **MEASLES**

Measles causes ear infections in many children. Measles may damage the inner ear and also may cause a middle ear infection with an ear



discharge and hole in the ear drum. A few children also get encephalitis, an inflammation of the brain that can lead to fits, and can leave children deaf.

Sometimes there are black spots caused by bleeding into the skin. This means the infection is very severe. Get medical help.

#### Prevention:

Children from other families should not go to a house where someone has measles. They should stay away from children with measles and their brothers and sisters. To prevent the illness from spreading, children in a family where someone has No school for measles should not go to school, stores, markets, or you, Lan, until

other public places for 10 days, even if they are not sick themselves.

Children who are weak, poorly nourished, or who have tuberculosis or HIV/AIDS need to be carefully protected from measles. It is especially dangerous for them.



# **MUMPS**

Mumps infection begins with fever, and pain when opening the mouth or eating. In 2 days, swelling develops on the side of the neck. Sometimes mumps can cause severe hearing loss, usually in only one ear. The swelling goes away after about 10 days, without need for medicine. For pain or fever give paracetamol (see page 195). Feed the child soft, nutritious foods and keep his mouth clean. Get medical help if signs of meningitis appear (see page 204).

## MALARIA

Children who are seriously ill with malaria can become deaf. Malaria is an infection of the blood, spread by mosquitoes, that causes chills and high fever (40°C or 104°F or more). Sometimes this deafness may go away within 2 to 3 days. But children who have been sick with malaria are weaker and get ear infections more easily, which can also cause deafness.

### To treat malaria

- In areas where malaria is common, treat any unexplained fever as malaria.
- When children have repeated fevers or if you suspect malaria, see a health worker, and if possible go to a health center for a blood test. In areas where an especially dangerous type of malaria called falciparum occurs, seek treatment immediately.
- If a child who may have malaria begins to have convulsions (fits) or other signs of meningitis (see the next page) he may have cerebral malaria. Get medical help immediately.



**Note:** The treatment for malaria is different in different places. Medicines that work well in one place may not be effective in another place. Find out from a health worker which malaria medicine works best in your area. Some medicines used to treat malaria can also cause deafness (see page 206).

#### Prevention:

- Cover beds and cradles where children sleep with mosquito nets or a thin cloth. Nets treated with insecticide work best.
- Reduce standing water, which is the breeding ground for the mosquitos that pass malaria. Clear away cans, pots, or old tires that collect water. Drain, fill, or release fish into pools of water, or marshes. Fill the tops of bamboo posts with sand.
- Prevent or reduce the effects by taking anti-malaria medicines.

If malaria is suspected, get treatment quickly. This will keep malaria from being passed to others.



# **MENINGITIS**

Meningitis (brain fever) is a serious infection of the brain that can spread to the ear nerves and cause deafness. An ear infection can also spread to the brain and cause meningitis. Meningitis may begin after another childhood illness, such as measles, mumps, or whooping cough. It may also be caused by a virus.

# Signs of meningitis:

The signs of meningitis are severe headache and fever. The child may be sleepy and have fits or jerks. Sometimes there is vomiting and a rash. A child with meningitis may faint (quickly go unconscious).

Get medical help fast — every minute counts.

Take the child to the hospital!

soft spot bulges up (babies under 1 year)





back arched, knees forward

# To treat meningitis while taking the child to a hospital

Inject **one** of the following combinations of medicines in the muscle or in the vein. Inject in the vein only if you have been well trained to do so. If not, inject into the muscle.



#### ampicillin and ceftriaxone

Dilute a 500 mg vial of ampicillin powder for injection with 2.1 ml sterile water. This makes a concentration of 500 mg per 2.5 ml.

Dilute a 1 gram vial of ceftriaxone powder for injection with 3.5 ml sterile water. This makes a concentration of 1 g per 4 ml.

ampicillin......inject 50 mg per kilo of body weight, 4 times a day for at least 5 days.

#### **AND**

ceftriaxone.....inject 100 mg per kilo of body weight, once a day for at least 5 days.

If you cannot weigh the child, dose by age:

Note: Do not give ceftriaxone to a baby younger than 2 months.

6 ml ceftriaxone once a day, for at least 5 days.



# • ampicillin and gentamicin



Dilute a 500 mg vial of ampicillin powder for injection with 2.1 ml sterile water. This makes a concentration of 500 mg per 2.5 ml.

Use an undiluted 2 ml vial of gentamicin at 40 mg per ml.

ampicillin......inject 50 mg per kilo of body weight, 4 times a day for at least 5 days,

#### AND

gentamicin ......inject 7.5 mg per kilo of body weight, once a day for at least 5 days.

If you cannot weigh the child, dose by age:

in you cannot weight the child, dose by age.	
2 to 4 months	1.5 ml ampicillin 4 times a day, <b>AND</b> 1 ml gentamicin once a day, for at least 5 days.
4 to 12 months	2 ml ampicillin 4 times a day, AND 1.5 ml gentamicin once a day, for at least 5 days.
1 to 3 years	3 ml ampicillin 4 times a day, AND 2 ml gentamicin once a day, for at least 5 days.

Note: Gentamicin is a very strong antibiotic that can damage the kidneys and hearing, and should only be used in emergencies. If the child is dehydrated (very dry mouth or not urinating), give oral rehydration drink until signs of dehydration improve before you give the gentamicin. See *Where There Is No Doctor* for how to make and give oral rehydration drink.

# **JAUNDICE**

Sometimes a baby becomes yellow soon after birth. This is a sign of jaundice. If the baby is energetic and breastfeeding well, a little yellow color is normal between 2 and 5 days old — the mother should breastfeed often and let the baby get plenty of sun. The jaundice may be more severe if the yellow color starts from the first day after birth, if it extends to the hands and feet, or if the baby is unusually sleepy and sucks poorly. **Get medical help**. Severe jaundice can be dangerous and may also cause hearing loss

# **HIV/AIDS**

Children with HIV/AIDS have low resistance to infections and more risk of serious infections such as cytomegalovirus (CMV), syphilis, tuberculosis (TB), and some types of meningitis. All these illnesses can damage the ear.

# Medicines that damage hearing

Some medicines can damage the hearing of children who take them. Several medicines can cause hearing loss in unborn babies when the medicine is taken by the pregnant mother. The risks with these medicines are increased if the child or the mother also has kidney disease. Some common medicines that damage hearing are:



- Some aminoglycoside antibiotics can cause deafness in children (such as amikacin, garamycin, gentamicin, kanamycin, neomycin, netilmicin, streptomycin, or tobramycin). This can happen when the child himself is given the antibiotic, or when his mother was given the medicine during pregnancy. These antibiotics usually have to be injected. They should be used only for serious infections that could cause death.
- Children under 12 should not take aspirin. For pain and fever children can take paracetamol (acetominophen). Aspirin can damage the hearing when taken at higher than normal doses. It can also cause temporary deafness and buzzing in the ear (tinnitus) but these usually stop soon after stopping the aspirin.
- Quinine and chloroquine (which are used to treat malaria) can both sometimes damage hearing in the person taking them.
- If a mother uses thalidomide in pregnancy (to treat cancer, leprosy, or conditions associated with HIV/AIDS), it can cause many severe defects in a baby, including hearing problems.

#### Traditional ear medicines

Traditional medicines and treatments are sometimes used to treat ear problems. Some traditional treatments can be harmful. Here are some general things to remember about traditional cures for health problems:

- Never use human or animal excrement as a cure. It can give the person an infection.
- The more the cure looks like or resembles the sickness, the more likely its effect comes only from people's belief in it.
- Ears are very fragile. Do not put anything very hot in or near the ear. It can also be dangerous to pour liquids or put things in the ear.

#### Prevention:

- Help mothers avoid using medicines during pregnancy that can cause deafness in children. Pregnant wom should always consult a doctor or health worker before taking medicine during pregnancy.
- Tell a health worker immediately if you think a medicine is affecting hearing.
- Do not allow untrained people to inject antibiotics.
- Do not inject antibiotics like gentamicin unless it is necessary to save a life and there are no other medicines available.





# Women's health can damage or protect children's hearing

It is important that girls and women, especially pregnant women, have enough good food and access to health care. A baby can be born with hearing loss because:

- his mother was sick or did not eat well as a young girl, or during her pregnancy. For example, a baby born to a mother who did not get enough to eat can often be born early or have low birth weight and his hearing can be damaged.
- sickness or poor nutrition caused problems during birth. For example, if a woman has a small pelvis from poor nutrition, her baby may get stuck during birth. This could cause hearing loss from brain damage.
- some infections can pass from the mother to the baby during pregnancy and damage the baby's hearing. These infections include rubella (German measles), tuberculosis, cytomegalovirus (CMV), and syphilis.



# LACK OF IODINE IN THE DIET DURING PREGNANCY

Iodine is a mineral found in the soil and water — and in foods like liver, onions, egg yolks, seafood, and plants from the ocean. When a pregnant woman does not get enough iodine, her baby may be born mentally slow, or have serious problems including deafness. In some places in the world, the soil contains very little natural iodine so vegetables and crops that grow in the soil also contain little iodine. In these places, swelling of the thyroid gland in the neck is common. This is called goiter. If many people in your community have this swelling, then everyone needs more iodine.

A child with iodine deficiency may be mentally slow, deaf, unable to speak, and have weak neck and leg muscles. Many children



only suffer hearing loss, some weakness in the legs, and are slow to learn. But others may have noses with a flat wide base, squinting eyes, hair low on the forehead, puffy eyelids and face, and have physical problems such as growing slowly and being short.

#### **Treatment:**

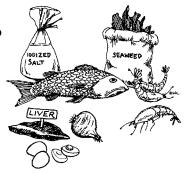
Get medical advice as soon as you can. A medicine called thyroxine, if started in the first months of life, may help a child with iodine deficiency grow better, though it will not help a child hear better.

The whole community, including the affected child, needs iodine supplements, but this will not help any nerve or brain damage that has already occurred.

#### Prevention:

Goiter and iodine deficiency are easy and cheap to prevent. Women must get iodine before becoming pregnant. Taking iodine after the first few weeks of pregnancy is too late.

- The easiest way to get enough iodine is to use iodized salt instead of natural or rock salt. You can find packaged iodized salt in most places.
- Iodized oil taken by mouth is available in some countries. You need to take only 1 dose every 1 to 5 years.
- If iodized salt or iodine-rich foods are hard to get, you can make an iodine solution at home with Lugol's iodine. This is an antiseptic that is often available where medicines are sold.



Foods from the ocean, as well as liver, egg yolks, and onions, can be good sources of iodine.

## To make an iodine solution to drink:

Add 1 drop of Lugol's iodine to 1 glass of clean drinking water or milk. Drink this once a week. Store iodine at room temperature and in dark containers to protect it from light.



# **RUBELLA (GERMAN MEASLES)**

Rubella usually causes only a slight rash and gives the person no other problems. But if a woman who is pregnant gets rubella during the first 3 months of pregnancy, her child may be born deaf or with other serious problems.

#### Prevention:

- Give rubella vaccination to girls before they are old enough to have babies. If vaccination is not available, let young girls build a resistance to rubella before they are old enough to have children. They can visit people in the community who have rubella. They may catch the infection and develop resistance.
- If girls and women have not been vaccinated or have not had rubella
  by the time they are old enough to have children, they should prevent
  deafness in their babies, if they are or might be pregnant, by staying
  away from people with rubella.

# **TUBERCULOSIS (TB)**

Children of mothers who have tuberculosis during pregnancy sometimes get a type of meningitis called 'tubercular meningitis' in the first few months of life. This can cause deafness.

## To treat tuberculosis

If anyone in the family might have tuberculosis, seek medical help and see that the whole family is tested for TB. Begin treatment at once. Many governments give the medicines for free. Early and full treatment is the key to prevent the spread of TB. For more information on treating tuberculosis see *Where There Is No Doctor* or another general health book.

#### Prevention:

- Immunize children against tuberculosis with the BCG vaccine.
- Everyone, especially children, should eat plenty of nutritious foods.



# **SYPHILIS**

Syphilis is a sexually transmitted infection that can be passed from mother to baby during pregnancy and cause loss of hearing. Without treatment, syphilis can invade any part of the body. It can damage the inner ear and the nerves that affect hearing and cause deafness.

# Signs:

The signs for syphilis in an infant or a child may be: rashes, blisters on the palms or toes, sores, or anal warts; swollen spleen, liver, or retina, or generalized swelling; jaundice, ringing in the ears, dizziness, deafness that comes and goes, loss of eyesight, and headaches. (Some of these signs are different from those in an adult.)

If there is any chance that someone, especially a pregnant woman or a child, may have syphilis, she should immediately see a health worker. Special blood tests and other tests may be needed. If the person cannot go to a health center or hospital, give the treatment for syphilis.

# To treat syphilis in a child

• benzylpenicillin. Inject slowly into the muscle:



both buttocks each time.

or

• procaine benzylpenicillin. Inject slowly into the muscle:

Age more than 2 years ............... 50,000 units per kg once a day for 10 days. Do not give more than 1,500,000 units each time.

If the child is allergic to penicillin

timo



If the child is age 8 years or more:

each time.

WARNING: Pregnant women must not use doxycycline.

# To treat syphilis in an adult Early syphilis (less than 2 years duration):



• benzathine benzylpenicillin ...... inject 2,400,000 units, in muscle, one time only



• procaine benzylpenicillin ....... inject 1,000,000 units, in muscle, once a day for 10 days

Late syphilis (not neurosyphilis) (more than 2 years duration):

• benzathine benzylpenicillin ...... inject 2,400,000 units, in muscle, once a week for 3 weeks.



• procaine benzylpenicillin ....... inject 1,000,000 units, in muscle, once a day for 21 days.

## Neurosyphilis

• benzylpenicillin...... inject 4,000,000 units, in muscle, 6 times a day (every 4 hours) for 14 days.



• procaine benzylpenicillin ......... inject 1,000,000 units, in muscle, once a day for 14 days

## **AND**

• probenecid ...... 500 mg by mouth, 4 times a day for 14 days.

# To cure syphilis completely, the full treatment is essential.

Hearing loss caused by syphilis may develop when the child is an infant, or later as a teenager. Treating syphilis will not fix any hearing loss that has already occurred, but it will prevent any hearing loss that could still be caused.

See the books *Where There Is No Doctor* or *Where Women Have No Doctor*, published by Hesperian Health Guides, for more information about syphilis.

**Note:** If a child is born with syphilis, the child's mother and father will also need treatment.



# **CYTOMEGALOVIRUS**

Most people with cytomegalovirus (CMV) are not sick. But babies of mothers who become infected during pregnancy can have severe deafness, blindness, or physical and mental disability. The germs that spread CMV can be found in body fluids — like saliva, urine, stool, semen, vaginal fluids, and breast milk. To prevent the spread of CMV, wash hands with soap and water, especially after contact with stool, urine, or saliva.

# BRAIN DAMAGE DURING BIRTH CAN CAUSE HEARING LOSS

If a baby suffers brain damage during labor or birth, he may be born deaf. The baby's brain can be damaged if there is not enough oxygen reaching it. This is more likely to happen if labor is very long, if the baby is in a difficult position for birth, or if there are twins.

# To prevent brain damage during birth

Midwives and others caring for pregnant women can learn about the danger signs during pregnancy and labor when a woman must get medical help at a hospital. Community members can organize to make sure there are ways to get women to the hospital if there is an emergency.



 Some methods to make labor go faster can damage the baby's brain, which can cause deafness. To protect the baby, avoid these ways to make labor go faster:



Do not give injections that make labor go faster.



• Get medical help right away if the labor is taking too long, if the baby is in a difficult position, or if the cord is around the baby's neck. For more information about safe birth, see *A Book for Midwives* published by the Hesperian Foundation.

# Loud noises and injury can damage hearing


Some children lose their hearing because of very loud sounds or because of injury to their ears.

# **LOUD NOISES**

Very loud noises — like bombs, gunfire, firecrackers, loud machinery, and loud music — can damage the inner ear and cause hearing loss. The amount of hearing loss depends on how loud the sound is, how long it lasts, and how often a child hears it. In countries affected by war, many children lose their hearing because of bombs, landmines, and gunfire. Noise damages the nerves in the inner ear. Explosions can damage the ear drum.

#### **Prevention:**

Try to keep your child away from loud noises as much as possible. If you cannot, try to protect his ears. Use something thick to cover his ears, like a thick blanket wrapped around his head, or thick ear muffs. You also need to protect your own ears from noise!



# **INJURY**

A child can cause infection or poke a hole in the eardrum if she puts a sharp object (like a matchstick, feather, or pencil) in the ear. If the hole is very small, the ear drum usually heals and a child's hearing will return to normal. But if the ear drum is badly damaged, it may not heal, and the child's hearing may be lost or reduced in that ear.

Slapping or punching a child on the side of her head across her ear can burst her ear drum and cause deafness.

Head injuries with skull fractures can cause severe hearing loss. Bomb explosions and other very loud noises can burst the ear drums.



#### Prevention:

- Teach children not to put things in their ears.
- Never hit a child on the head, and work to reduce family violence.

# War causes more and more childhood disability

We must all work to reduce the use of violence and war to solve political problems, and ban weapons that kill, disable, orphan, and make homeless thousands of children each year.



Hearing loss that is passed down in families

Some children's ears do not develop fully. This genetic problem is passed down in families — inherited from other family members and from earlier generations although no one else in the family may show signs of deafness.

Grandfather was deaf, just like Lihua. *I wonder how much* deafness there has been in our family...

# Hearing loss because of intermarriage

Some kinds of hearing loss can happen because of intermarriage between blood relatives, such as first cousins. In many village communities, intermarriage is common. Parents who are related to each other very closely can have children with hearing problems. If you, your children, or your family members have problems hearing, other children born later may also have

hearing problems. Sometimes a child who has an inherited hearing loss may also have other problems, such as problems seeing; different-colored eyes or white streaks in the hair; goiter or heart trouble; or abnormally-shaped bones of the head, hands, feet, arms, legs, or neck. But sometimes the only inherited problem is the hearing loss. Deafness may be partial or full, and may be from the time of birth, or may develop later.

# Prevention:

Avoid marriage between blood relatives such as cousins. Genetic counselors (people who know about the risk of certain diseases being passed from parents to their children) are available in some cities. Try

to talk to a health worker if you are concerned about hearing

loss in your family.



This is my son

# Working for change

# Ruk's story

When Ruk was born in a village in Nepal, his mother struggled a long time to give birth. At first she thought her baby would not breathe. As a baby, Ruk would cry at night and he always seemed to have a cold or fever.

Ruk played on the mud floor and outside the house where his family spread the millet and corn to dry and separated the rice grain from the chaff and dust. Chickens, goats, and their dog lived in the same small area. Ruk loved to sit and watch his mother cook at the open stove, even though the wood smoke stung his eyes and made his nose run.

As Ruk grew older, he always seemed to have a runny nose. Sometimes he had very painful earaches in both ears, which often



drained pus. He loved to swim in the small river below the village, but this made the pus drain even more.


When Ruk started going to school, he was slow to learn and not very good at reading. The teacher got angry because he thought Ruk was ignoring what he said. But it was hard for Ruk to hear the teacher. So, to avoid getting into trouble, Ruk sat at the back of the class. Children teased him. He spoke in a funny way and was difficult to understand.

Finally Ruk's parents decided it was not worth spending money to pay for his school uniform, books, and pens if he was not going to learn. So Ruk stopped going to school. Instead, he carried wood for the fire, fed the animals, and scrubbed the cooking pots for his mother.

One day, Ruk got a terrible earache that lasted for several days. His ear filled with pus and he developed a swelling behind the ear. Finally his father took him to the village herbal healer, but the medicines did not take away the swelling. His father had to carry Ruk to the health post in another village. The health worker there drained an abscess behind Ruk's ear and gave him an injection and some antibiotic syrup to take for a week.

After some time, Ruk had severe pain again. Both his ears always smelled bad and lots of pus came out of them. His neck got swollen and he had very high fever. The health worker told them to take Ruk to the hospital in the city. Ruk's parents had little money and did not know where they would stay, but they followed the health worker's advice.


Ruk almost died because the infection got into his brain and bloodstream. At the hospital, they gave him a lot of medicines but he was still very ill. Luckily, a visiting ear doctor drained the pus from the abscess, removed a lot of infected bone, and repaired his ear drum. The doctor explained how to take care of Ruk's ears and said Ruk should use a hearing aid. Ruk's parents just looked at the doctor and nodded.



# WHY DID RUK STOP GOING TO SCHOOL?

Ruk had really wanted to go to school and learn like the other children. Children who lose their hearing become disabled when teachers, family, and friends do not know how to communicate with them. If the school and the teacher knew that Ruk could not hear well they might have tried to communicate differently with him. They might even have helped other children understand that ear infections can cause children to lose their hearing. If the school had accepted Ruk and helped him to learn, he would have made friends and had a better future.

# PEOPLE CAN CHANGE THE CONDITIONS THAT MAKE CHILDREN LOSE THEIR HEARING



There is power in communities working for change. Here are some examples:

- People can organize local or national immunization campaigns against common childhood illnesses. Health workers can use simple health education materials with parents, children, teachers, and others.
- Health workers, teachers, and child care workers can be trained to recognize, treat, and prevent chronic ear infections and other causes of hearing loss in children.
- People can demand that the government make affordable medicines available to treat childhood illnesses, including ear infections, and that pharmacies and clinics in their communities keep them in stock.
- People can also work together to remove the communication barriers that make deafness a disability. They can learn sign language themselves, and they can work to provide educational opportunities for children who cannot hear well.

Improving the well-being of the whole community will help prevent and heal many of the problems that cause hearing loss. When a country's wealth is shared for the good of all its people, everyone — men and women, mothers and children — can have adequate health care, good roads and communication to receive medical attention when needed, and enough good food and clean water to help them grow strong and stay healthy.